## The Use of Mass Spectrometry to Elucidate the Behavior of Two Aquatic Contaminants: UV Filters and Microplastics Steven Landeweer, Florida International University

Research Mentor: Dr. Gardinali

## Goals

- To develop a method for quantifying UV filters in marine waters and use it to determine concentrations in south Florida
- To determine the fate and transport of UV filters in the marine environment

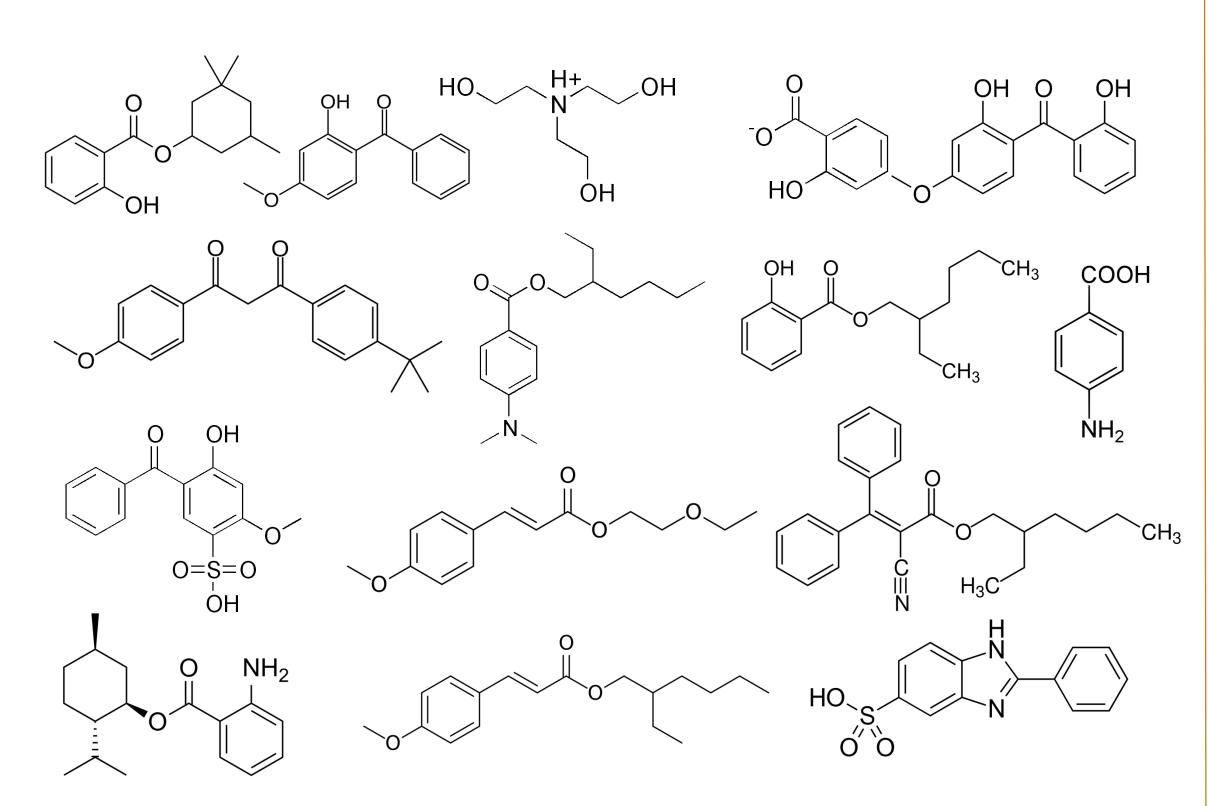


Figure 1. All FDA-approved organic UV filters

- To quantify the presence and characteristics of microplastics in south Florida
- To determine the nature of contaminants on microplastics



Figure 2. Microplastics

## Research Methodology

- A method was developed to test UV filters on a Thermo Q-Exactive Orbitrap mass spectrometer using the following parameters: Atmospheric Pressure Chemical Ionization (APCI) Source, Resolution of 17500, Positive mode, 10 mL injection volume, PRM scan, Mass tolerance <5ppm
- The method was used to analyze samples from Biscayne National Park

UV filters will be subjected to photodegradation to identify transformation products that can be tested for in environmental samples.



Figure 3. Thermo Q-Exactive Orbitrap

- A device was built to separate plastics from sediment using a saline solution.
- Collected plastics will be analyzed for shape and size.
- Organic contaminants will be extracted from the plastics and analyzed via non-target mass spectrometry



Figure 4. Plastic Separator

## Results

- Benzophenone was detected above MDL (21 ng/L) in 49% of the samples at concentrations up to 131 ng/L.
- Oxybenzone was detected above MDL (20 ng/L) in 29% of the samples at concentrations up to 31 ng/L.
- Benzocaine and dioxybenzone were not detected above the MDL in the collected BNP samples.

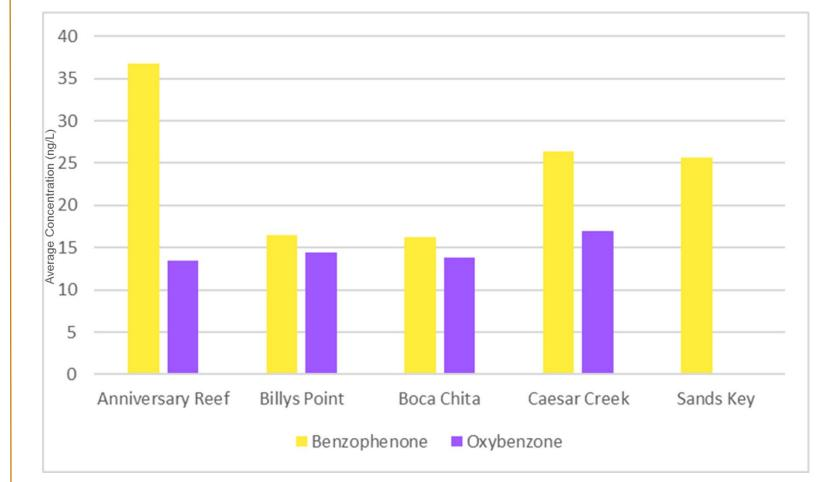
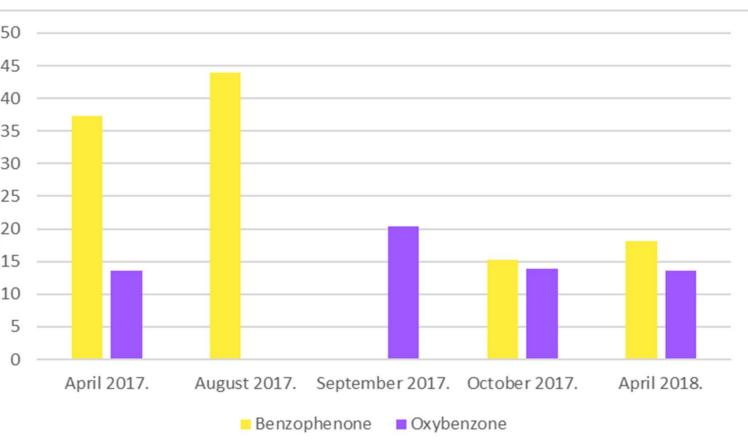


Figure 5. Spatial distribution of benzophenone and oxybenzone at



National Park

sites at Biscayne

Figure 7. Map of sample

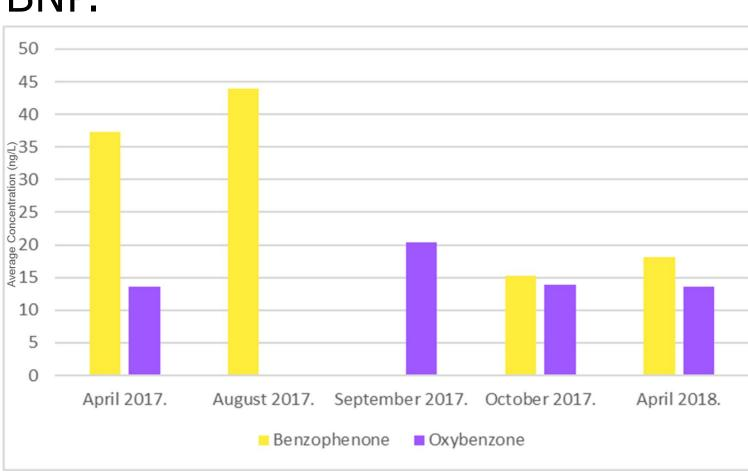


Figure 6. Seasonal distribution of benzophenone and oxybenzone at BNP.





**NSF Center of Research Excellence** in Science and Technology



This material is based upon work supported by the National Science Foundation under Grant No. HRD-1547798. This NSF Grant was awarded to Florida International University as part of the Centers of Research Excellence in Science and Technology (CREST) Program. Any opinions, findings, and conclusions or recommendations expressed in this material are those of the author(s) and do not necessarily reflect the views of the National Science Foundation.